-Draft, Subject to Change-

Comparative Analysis of Flood Insurance Claims in the Delaware River Basin

September 2004, April 2005 & June 2006 Flood Events

Comparative Analysis of the National Flood Insurance Program (NFIP) Claims in the Delaware River Basin for September 2004, April 2005 & June 2006 Flood Events

Counties with the Highest Number of Claims per Flood Event (Top Ten):

September 2004 – Ivan: 1,313 Closed Claims; ~\$ 46 Million (data as of 02/28/07)

Counties Most Affected	Claims (#)	(%) Total	Total Paid (\$)	(%) Total
Bucks, PA	329	25.06%	\$19,512,215	42.57%
Northampton, PA	257	19.57%	\$9,649,653	21.05%
Warren, NJ	180	13.71%	\$5,544,398	12.10%
Mercer, NJ	115	8.76%	\$825,146	1.80%
Hunterdon, NJ	96	7.31%	\$2,252,785	4.91%
Lehigh, PA	66	5.03%	\$1,734,486	3.78%
Sullivan, NY	60	4.57%	\$1,298,775	2.83%
Delaware, NY	57	4.34%	\$1,094,442	2.39%
Monroe, PA	45	3.43%	\$2,423,678	5.29%
Montgomery, PA	28	2.13%	\$315,356	0.69%

April 2005 Event: 1,977 Closed Claims; ~\$ 73 Million (data as of 02/28/07)

Counties Most Affected	Claims (#)	(%) Total	Total Paid (\$)	(%) Total
Bucks, PA	662	33.49%	\$30,425,290	10879.72%
Northampton, PA	235	11.89%	\$13,000,859	4648.95%
Warren, NJ	234	11.84%	\$10,281,973	3676.71%
Hunterdon, NJ	210	10.62%	\$6,311,109	2256.78%
Mercer, NJ	191	9.66%	\$2,593,148	927.28%
Sullivan, NY	93	4.70%	\$1,435,457	513.30%
Orange, NY	83	4.20%	\$2,610,826	933.60%
Delaware, NY	70	3.54%	\$891,654	318.84%
Monroe, PA	46	2.33%	\$2,898,655	1036.52%
Pike, PA	37	1.87%	\$689,567	246.58%

June 2006: 3,045 Closed Claims; ~\$ 107 Million (data as of 02/28/07)

Counties Most Affected	Claims (#)	(%) Total	Total Paid (\$)	(%) Total
Bucks, PA	633	20.79%	\$25,220,389	23.49%
Delaware, NY	278	9.13%	\$10,835,288	10.09%
Northampton, PA	252	8.28%	\$12,812,674	11.94%
Schuylkill, PA	220	7.22%	\$4,902,108	4.57%
Mercer, NJ	216	7.09%	\$2,606,132	2.43%
Montgomery, PA	209	6.86%	\$6,141,884	5.72%
Warren, NJ	208	6.83%	\$8,380,201	7.81%
Hunterdon, NJ	204	6.70%	\$5,759,021	5.36%
Sullivan, NY	197	6.47%	\$7,544,181	7.03%
Chester, PA	172	5.65%	\$3,562,592	3.32%

Notes:

- 1. Claims were mapped and summaries compiled using Lat/Long coordinate points provided by FEMA. On occasion, the Lat/Long location does not match the FEMA assigned community name for specific claims.
- 2. Information was compiled by DRBC staff, April 2007.
- 3. This analysis does not represent uninsured flood damage.

Comparative Analysis of the National Flood Insurance Program (NFIP) Claims in the Delaware River Basin for September 2004, April 2005 & June 2006 Flood Events

Municipalities with the Highest Number of Claims per Flood Event (Top Ten):

September 2004 – Ivan: 1,313 Closed Claims; ~\$ 46 Million (data as of 02/28/07)

Counties Most Affected	Claims (#)	(%) Total	Total Paid (\$)	(%) Total
Trenton, NJ	106	8.07%	\$729,998	1.59%
Yardley, Pa	68	5.18%	\$4,095,272	8.93%
Harmony, NJ	60	4.57%	\$2,629,899	5.74%
Upper Makefield, Pa	42	3.20%	\$3,319,520	7.24%
Lambertville, NJ	41	3.12%	\$668,685	1.46%
New Hope, Pa	41	3.12%	\$2,429,175	5.30%
Lower Mt Bethel, Pa	40	3.05%	\$1,032,420	2.25%
Rockland, NY	37	2.82%	\$772,277	1.68%
Bridgeton, Pa	36	2.74%	\$1,627,834	3.55%
Forks, Pa	33	2.51%	\$1,672,034	3.65%

April 2005 Event: 1,977 Closed Claims; ~\$ 73 Million (data as of 02/28/07)

Counties Most Affected	Claims (#)	(%) Total	Total Paid (\$)	(%) Total
Yardley, Pa	182	9.21%	\$7,616,600	10.50%
Trenton, NJ	169	8.55%	\$2,343,196	3.23%
Lambertville, NJ	83	4.20%	\$1,458,963	2.01%
New Hope, Pa	83	4.20%	\$3,726,494	5.14%
Harmony, NJ	79	4.00%	\$4,943,502	6.81%
Upper Makefield, Pa	68	3.44%	\$4,091,066	5.64%
Bridgeton, Pa	66	3.34%	\$2,895,115	3.99%
Rockland, NY	57	2.88%	\$983,722	1.36%
Lower Makefield, Pa	53	2.68%	\$1,825,520	2.52%
Riegelsville, Pa	51	2.58%	\$1,201,128	1.66%

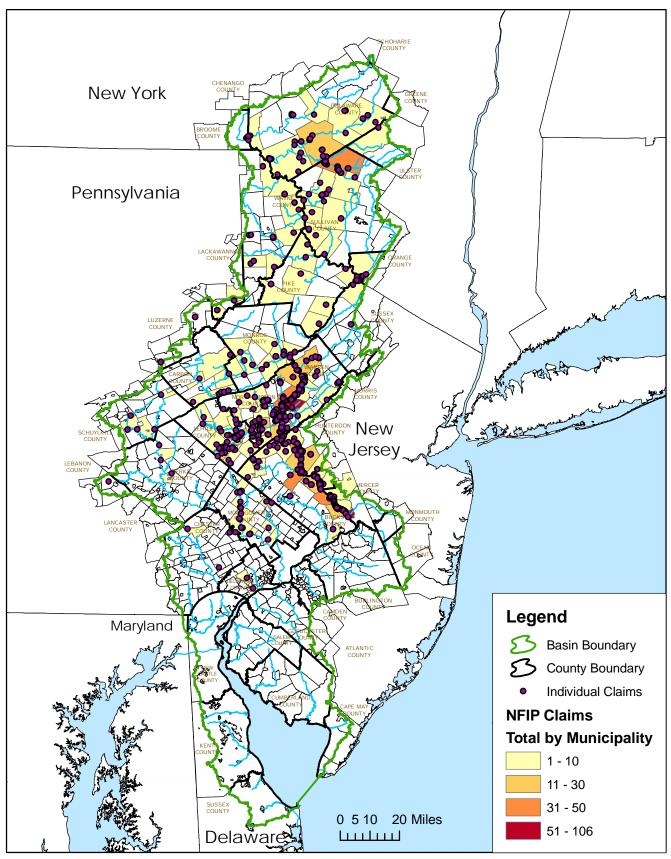
June 2006: 3,045 Closed Claims; ~\$ 107 Million (data as of 02/28/07)

Counties Most Affected	Claims (#)	(%) Total	Total Paid (\$)	(%) Total
Trenton, NJ	197	6.47%	\$2,321,539	2.16%
Yardley, Pa	174	5.71%	\$5,991,145	5.58%
Walton, NY	121	3.97%	\$6,784,495	6.32%
Rockland, NY	112	3.68%	\$4,401,109	4.10%
North Coventry, Pa	91	2.99%	\$1,943,472	1.81%
New Hope, Pa	88	2.89%	\$3,895,035	3.63%
Lambertville, NJ	79	2.59%	\$1,560,286	1.45%
Harmony, NJ	78	2.56%	\$3,960,431	3.69%
Port Carbon, Pa	70	2.30%	\$1,204,474	1.12%
Upper Makefield, Pa	61	2.00%	\$3,293,900	3.07%

Notes:

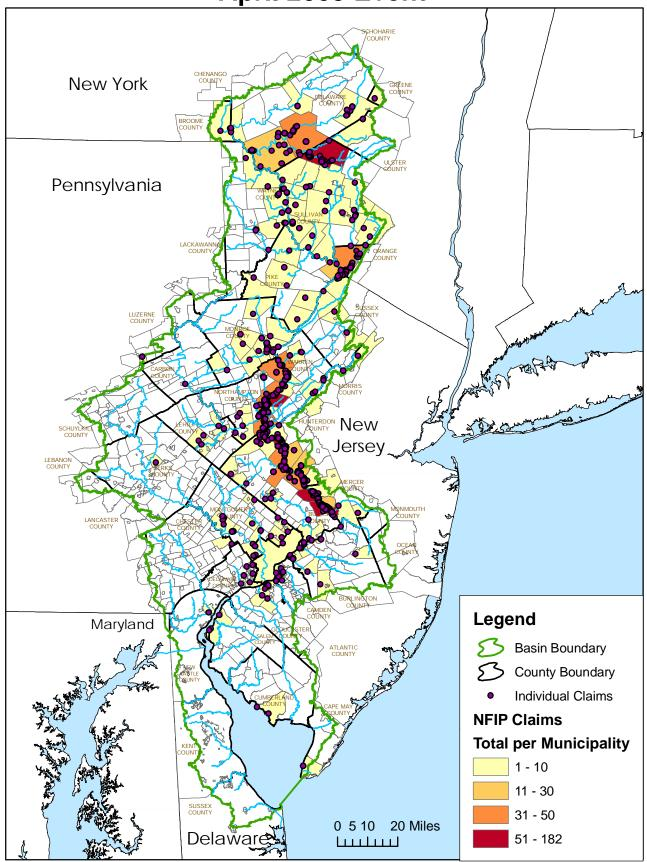
- 1. Claims were mapped and summaries compiled using Lat/Long coordinate points provided by FEMA. On occasion, the Lat/Long location does not match the FEMA assigned community name for specific claims.
- 2. Information was compiled by DRBC staff, April 2007.
- 3. This analysis does not represent uninsured flood damage.

National Flood Insurance Claims in the Delaware River Basin (by Municipality) September 2004 Event - Ivan



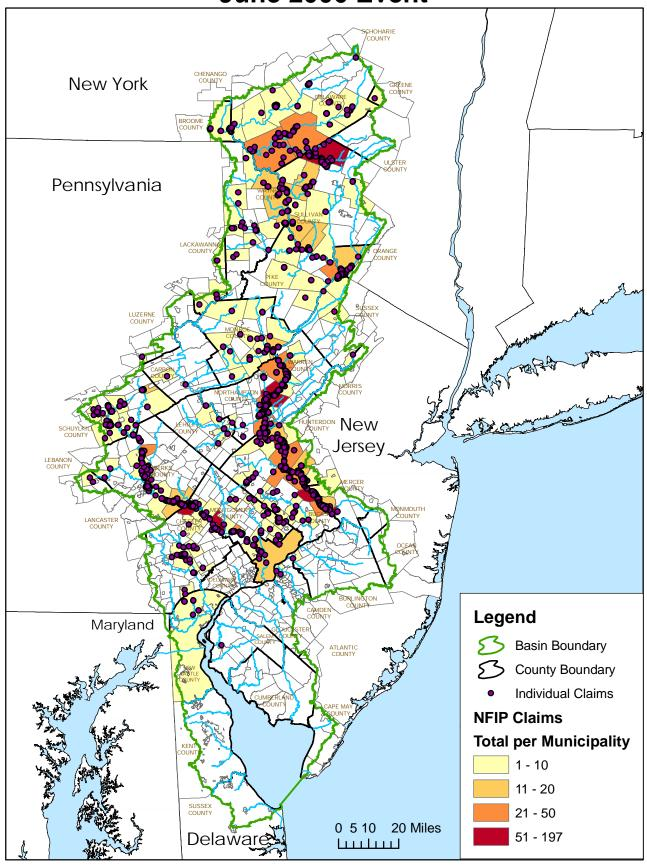
Source: Federal Emergency Management Agency (FEMA). Claims represented include all National Flood Insurance Program (NFIP) closed claims as of 02/28/07 for dates of loss listed 9/17/04 - 9/20/04.

National Flood Insurance Claims in the Delaware River Basin (by Municipality)
April 2005 Event



Source: Federal Emergency Management Agency (FEMA). Claims represented include all National Flood Insurance Program (NFIP) closed claims as of 02/28/07 for dates of loss listed 4/2/05 - 4/5/05.

National Flood Insurance Claims in the Delaware River Basin (by Municipality) June 2006 Event



Source: Federal Emergency Management Agency (FEMA). Claims represented include all National Flood Insurance Program (NFIP) closed claims as of 02/28/07 for dates of loss listed 6/26/06 - 6/30/06.

September 2004, Remnants of Ivan

Detailed Account of Claims – Ranked by # of Claims per Municipality

National Flood Insurance Program (NFIP) Closed Claims in the Delaware River Basin (ranked by # of claims) September 2004 Event - Ivan

Municipality	County	State	Claims (#)	Total Payouts (\$)
Trenton City	Mercer	New Jersey	106	\$729,998
Yardley Borough	Bucks	Pennsylvania	68	\$4,095,272
Harmony Township	Warren	New Jersey	60	\$2,629,899
Upper Makefield Township	Bucks	Pennsylvania	42	\$3,319,520
Lambertville City	Hunterdon	New Jersey	41	\$668,685
New Hope Borough	Bucks	Pennsylvania	41	\$2,429,175
Lower Mt Bethel Township	Northampton	Pennsylvania	40	\$1,032,420
Rockland Township	Sullivan	New York	37	\$772,277
Bridgeton Township	Bucks	Pennsylvania	36	\$1,627,834
Forks Township	Northampton	Pennsylvania	33	\$1,672,034
Easton City	Northampton	Pennsylvania	32	\$1,714,974
Plumstead Township	Bucks	Pennsylvania	31	\$2,072,524
Solebury Township	Bucks	Pennsylvania	30	\$2,383,060
Knowlton Township	Warren	New Jersey	26	\$594,143
Belvidere Town	Warren	New Jersey	26	\$293,843
Williams Township	Northampton	Pennsylvania	26	\$1,199,796
Kingwood Township	Hunterdon	New Jersey	25	\$798,144
Upper Mt Bethel Township	Northampton	Pennsylvania	24	\$724,473
Pohatcong Township	Warren	New Jersey	23	\$671,797
Tinicum Township	Bucks	Pennsylvania	23	\$1,261,459
Lower Makefield Township	Bucks	Pennsylvania	23	\$759,673
Allentown City	Lehigh	Pennsylvania	23	\$514,737
East Stroudsburg Borough	Monroe	Pennsylvania	23	\$1,024,675
Colchester Township	Delaware	New York	22	\$703,876
Freemansburg Borough	Northampton	Pennsylvania	22	\$158,783
Lower Macungie Township	Lehigh	Pennsylvania	19	\$684,424
Blairstown Township	Warren	New Jersey	17	\$288,810
Bethlehem Township	Northampton	Pennsylvania	17	\$1,080,611
Phillipsburg Town	Warren	New Jersey	16	\$925,753
Frenchtown Boro	Hunterdon	New Jersey	14	\$305,555
Bangor Borough	Northampton	Pennsylvania	12	\$197,624
Durham Township	Bucks	Pennsylvania	11	\$660,977
Lower Saucon Township	Northampton	Pennsylvania	10	\$200,919
Walton Village	Delaware	New York	9	\$75,171
Bethlehem City	Northampton	Pennsylvania	9	\$312,216
Holland Township	Hunterdon	New Jersey	8	\$288,959
Hancock Township	Delaware	New York	8	\$191,434
Hellertown Borough	Northampton	Pennsylvania	8	\$230,395

Middletown Township	Delaware	New York	7	\$47,934
Smithfield Township	Monroe	Pennsylvania	7	\$1,149,557
Damascus Township	Wayne	Pennsylvania	7	\$171,446
Nockamixon Township	Bucks	Pennsylvania	6	\$238,164
Bethlehem City	Lehigh	Pennsylvania	6	\$191,729
West Norriton Township		Pennsylvania	6	
Bushkill Township	Montgomery		6	\$93,385
Delaware Township	Northampton Hunterdon	Pennsylvania	5	\$166,460
'		New Jersey	5	\$134,161
Ewing Township	Mercer	New Jersey	5	\$31,649
Deerpark Township	Orange	New York		\$134,021
Port Jervis City	Orange	New York	5	\$90,550
Callicoon Township	Sullivan	New York	5	\$34,530
Springfield Township	Bucks	Pennsylvania	5	\$222,633
Marlborough Township	Montgomery	Pennsylvania	5	\$26,899
Westfall Township	Pike	Pennsylvania	5	\$58,407
Hopewell Township	Mercer	New Jersey	4	\$63,499
Lopatcong Township	Warren	New Jersey	4	\$37,394
Hancock Village	Delaware	New York	4	\$29,188
Jeffersonville Village	Sullivan	New York	4	\$86,587
Riegelsville Borough	Bucks	Pennsylvania	4	\$34,579
Richland Township	Bucks	Pennsylvania	4	\$94,997
West Easton Borough	Northampton	Pennsylvania	4	\$44,541
Manchester Township	Wayne	Pennsylvania	4	\$52,582
Cochecton Township	Sullivan	New York	3	\$70,413
Tusten Township	Sullivan	New York	3	\$90,734
Highland Township	Sullivan	New York	3	\$214,995
Lower Towamensing Township	Carbon	Pennsylvania	3	\$15,103
Whitehall Township	Lehigh	Pennsylvania	3	\$15,171
South Whitehall Township	Lehigh	Pennsylvania	3	\$115,466
Stroud Township	Monroe	Pennsylvania	3	\$68,585
Chestnuthill Township	Monroe	Pennsylvania	3	\$41,408
Hamilton Township	Monroe	Pennsylvania	3	\$64,560
Hatfield Township	Montgomery	Pennsylvania	3	\$55,401
Lower Providence Township	Montgomery	Pennsylvania	3	\$48,998
Portland Borough	Northampton	Pennsylvania	3	\$745,530
Honesdale Borough	Wayne	Pennsylvania	3	\$35,651
Stockton Boro	Hunterdon	New Jersey	2	\$25,468
Hope Township	Warren	New Jersey	2	\$51,411
Hackettstown	Warren	New Jersey	2	\$14,994
White Township	Warren	New Jersey	2	\$33,572
Deposit Village	Broome	New York	2	\$11,993
Andes Village	Delaware	New York	2	\$9,612
Deposit Village	Delaware	New York	2	\$3,768
Delaware Township	Sullivan	New York	2	\$7,214
Bethel Township	Sullivan	New York	2	\$12,772
Doylestown Borough	Bucks	Pennsylvania	2	\$194,144

Towamensing Township	Carbon	Pennsylvania	2	\$32,838
Thornhurst Township	Lackawanna	Pennsylvania	2	\$22,222
North Whitehall Township	Lehigh	Pennsylvania	2	\$31,645
Upper Saucon Township	Lehigh	Pennsylvania	2	\$7,171
Upper Milford Township	Lehigh	Pennsylvania	2	\$148,581
Hazleton City	Luzerne	Pennsylvania	2	\$68,715
Tunkhannock Township	Monroe	Pennsylvania	2	\$37,096
Polk Township	Monroe	Pennsylvania	2	\$7,939
Lower Frederick Township	Montgomery	Pennsylvania	2	\$31,887
Perkiomen Township	Montgomery	Pennsylvania	2	\$6,507
Skippack Township	Montgomery	Pennsylvania	2	\$9,620
Moore Township	Northampton	Pennsylvania	2	\$38,115
Upper Nazareth Township	Northampton	Pennsylvania	2	\$38,444
Nazareth Borough	Northampton	Pennsylvania	2	\$12,510
Lackawaxen Township	Pike	Pennsylvania	2	\$40,323
Matamoras Borough	Pike	Pennsylvania	2	\$14,835
Greene Township	Pike	Pennsylvania	2	\$8,488
Buckingham Township	Wayne	Pennsylvania	2	\$11,861
Waymart Borough	Wayne	Pennsylvania	2	\$17,996
Lake Township	Wayne	Pennsylvania	2	\$14,131
West Amwell Township	Hunterdon	New Jersey	1	\$31,812
Montague Township	Sussex	New Jersey	1	\$6,962
Branchville Boro	Sussex	New Jersey	1	\$12,419
Mansfield Township	Warren	New Jersey	1	\$516
Franklin Township	Warren	New Jersey	1	\$2,264
Hamden Township	Delaware	New York	1	\$18,469
Andes Township	Delaware	New York	1	\$839
Deposit Township	Delaware	New York	1	\$14,154
Liberty Township	Sullivan	New York	1	\$9,253
Hardenburgh Township	Ulster	New York	1	\$3,468
Hamburg Borough	Berks	Pennsylvania	1	\$7,163
Perry Township	Berks	Pennsylvania	1	\$3,268
Muhlenberg Township	Berks	Pennsylvania	1	\$6,000
Bristol Township	Bucks	Pennsylvania	1	\$37,920
Milford Township	Bucks	Pennsylvania	1	\$13,871
Morrisville Borough	Bucks	Pennsylvania	1	\$66,412
Penn Forest Township	Carbon	Pennsylvania	1	\$3,357
Jim Thorpe Borough	Carbon	Pennsylvania	1	\$4,821
Palmerton Borough	Carbon	Pennsylvania	1	\$9,573
		•	1	
East Penn Township East Nantmeal Township	Carbon	Pennsylvania	1	\$5,848 \$2,200
	Chester	Pennsylvania		\$2,200 \$18,070
Phoenixville Borough West Chaster Barough	Chester	Pennsylvania	1	\$18,970 \$161
West Chester Borough	Chester	Pennsylvania	1	\$161 \$24.128
Middletown Township	Delaware	Pennsylvania	1	\$24,138
Chester City	Delaware	Pennsylvania	1	\$8,864
Covington Township	Lackawanna	Pennsylvania	1	\$1,073

Myerstown Borough	Lebanon	Pennsylvania	1	\$5,925
Heidelberg Township	Lehigh	Pennsylvania	1	\$2,593
Lowhill Township	Lehigh	Pennsylvania	1	\$1,518
Catasauqua Borough	Lehigh	Pennsylvania	1	\$5,304
Upper Macungie Township	Lehigh	Pennsylvania	1	\$4,302
Emmaus Borough	Lehigh	Pennsylvania	1	\$3,020
Macungie Borough	Lehigh	Pennsylvania	1	\$8,825
Bear Creek Village Borough	Luzerne	Pennsylvania	1	\$13,802
Pocono Township	Monroe	Pennsylvania	1	\$2,920
Delaware Water Gp Borough	Monroe	Pennsylvania	1	\$26,939
Collegeville Borough	Montgomery	Pennsylvania	1	\$33,218
Whitpain Township	Montgomery	Pennsylvania	1	\$1,228
Upper Providence Township	Montgomery	Pennsylvania	1	\$1,810
Trappe Borough	Montgomery	Pennsylvania	1	\$5,141
Whitemarsh Township	Montgomery	Pennsylvania	1	\$1,263
Wind Gap Borough	Northampton	Pennsylvania	1	\$6,048
Allen Township	Northampton	Pennsylvania	1	\$7,540
Lower Nazareth Township	Northampton	Pennsylvania	1	\$50,936
Northampton Borough	Northampton	Pennsylvania	1	\$12,798
Hanover Township	Northampton	Pennsylvania	1	\$2,484
Blooming Grove Township	Pike	Pennsylvania	1	\$4,072
Delaware Township	Pike	Pennsylvania	1	\$8,963
Lehman Township	Pike	Pennsylvania	1	\$9,704
Tamaqua Borough	Schuylkill	Pennsylvania	1	\$9,441
Port Carbon Borough	Schuylkill	Pennsylvania	1	\$1,302
West Brunswick Township	Schuylkill	Pennsylvania	1	\$470
North Manheim Township	Schuylkill	Pennsylvania	1	\$179,482
Landingville Borough	Schuylkill	Pennsylvania	1	\$3,268
Berlin Township	Wayne	Pennsylvania	1	\$22,000
Paupack Township	Wayne	Pennsylvania	1	\$10,294

Total: 1313 \$45,839,103

Source: Federal Emergency Management Agency (FEMA).

Notes: Claims represented include all National Flood Insurance Program (NFIP) closed claims

as of 02/28/07 for dates of loss listed 09/17/04 - 09/20/04.

Prepared by Delaware River Basin Commission, April 2007.

April 2005 Flood Event

Detailed Account of Claims – Ranked by # of Claims per Municipality

National Flood Insurance Program (NFIP) Closed Claims in the Delaware River Basin (ranked by # of claims) April 2005 Event

	7 (p			
Municipality	County	State	Claims (#)	Total Payouts (\$)
Yardley Borough	Bucks	Pennsylvania	182	\$7,616,600
Trenton City	Mercer	New Jersey	169	\$2,343,196
Lambertville City	Hunterdon	New Jersey	83	\$1,458,963
New Hope Borough	Bucks	Pennsylvania	83	\$3,726,494
Harmony Township	Warren	New Jersey	79	\$4,943,502
Upper Makefield Township	Bucks	Pennsylvania	68	\$4,091,066
Bridgeton Township	Bucks	Pennsylvania	66	\$2,895,115
Rockland Township	Sullivan	New York	57	\$983,722
Lower Makefield Township			53	
	Bucks	Pennsylvania		\$1,825,520
Riegelsville Borough	Bucks	Pennsylvania	51	\$1,201,128
Lower Mt Bethel Township	Northampton	Pennsylvania	49	\$2,220,810
Deerpark Township	Orange	New York	48	\$1,827,253
Stockton Boro	Hunterdon	New Jersey	46	\$1,393,410
Belvidere Town	Warren	New Jersey	46	\$964,465
Forks Township	Northampton	Pennsylvania	45	\$2,904,367
Easton City	Northampton	Pennsylvania	43	\$3,565,469
Knowlton Township	Warren	New Jersey	41	\$1,611,031
Solebury Township	Bucks	Pennsylvania	40	\$2,868,393
Tinicum Township	Bucks	Pennsylvania	38	\$1,866,351
Pohatcong Township	Warren	New Jersey	36	\$1,407,282
Plumstead Township	Bucks	Pennsylvania	36	\$2,311,428
Upper Mt Bethel Township	Northampton	Pennsylvania	36	\$1,643,131
Port Jervis City	Orange	New York	35	\$783,573
Williams Township	Northampton	Pennsylvania	33	\$1,426,317
Colchester Township	Delaware	New York	31	\$397,264
Kingwood Township	Hunterdon	New Jersey	28	\$1,830,589
Frenchtown Boro	Hunterdon	New Jersey	27	\$677,665
East Stroudsburg Borough	Monroe	Pennsylvania	24	\$1,006,821
Westfall Township	Pike	Pennsylvania	23	\$453,499
Phillipsburg Town	Warren	New Jersey	20	\$795,953
Durham Township	Bucks	Pennsylvania	15	\$775,896
Ewing Township	Mercer	New Jersey	14	\$92,308
Delaware Township	Hunterdon	New Jersey	13	\$509,524
Bangor Borough	Northampton	Pennsylvania	13	\$432,891
Hancock Township	Delaware	New York	12	\$199,597
Holland Township	Hunterdon	New Jersey	10	\$410,532
Smithfield Township	Monroe	Pennsylvania	10	\$1,687,036
Morrisville Borough	Bucks	Pennsylvania	9	\$460,709
Middletown Township	Delaware	New York	8	\$88,920
Tusten Township	Sullivan	New York	8	\$44,763
Matamoras Borough	Pike	Pennsylvania	8	\$153,530
Damascus Township			8	
	Wayne	Pennsylvania		\$202,216
Cinnaminson Township	Burlington	New Jersey	7	\$108,574

Deposit Village	Delaware	New York	7	\$37,472
Hancock Village	Delaware	New York	7	\$95,063
Hopewell Township	Mercer	New Jersey	6	\$149,914
Blairstown Township	Warren	New Jersey	6	\$418,996
Thompson Township	Sullivan	New York	6	\$146,494
Nockamixon Township	Bucks	Pennsylvania	6	\$420,338
West Easton Borough	Northampton	Pennsylvania	6	\$54,739
Manchester Township	Wayne	Pennsylvania	6	\$382,820
West Norriton Township	Montgomery	Pennsylvania	5	\$58,849
Camden City	Camden	New Jersey	4	\$32,652
Cochecton Township	Sullivan	New York	4	\$40,556
Hardenburgh Township	Ulster	New York	4	\$5,898
Stroud Township	Monroe	Pennsylvania	4	\$140,047
Portland Borough	Northampton	Pennsylvania	4	\$682,794
Delran Township	Burlington	New Jersey	3	\$9,146
Downe Township	Cumberland	New Jersey	3	\$20,695
West Deptford Township	Gloucester	New Jersey	3	\$19,448
Highland Township	Sullivan	New York	3	\$54,328
Springfield Township	Bucks	Pennsylvania	3	\$146,309
Ridley Township	Delaware	Pennsylvania	3	\$8,291
Lower Merion Township	Montgomery	Pennsylvania	3	\$19,618
Philadelphia City	Philadelphia	Pennsylvania	3	\$10,071
Palmyra Boro	Burlington	New Jersey	2	\$19,301
National Park Boro	Gloucester	New Jersey	2	\$9,699
West Amwell Township	Hunterdon	New Jersey	2	\$17,416
Pennsville Township	Salem	New Jersey	2	\$9,535
Montague Township	Sussex	New Jersey	2	\$25,773
Hackettstown	Warren	New Jersey	2	\$6,456
Lopatcong Township	Warren	New Jersey	2	\$104,828
Hamden Township	Delaware	New York	2	\$15,662
Deposit Township	Delaware	New York	2	\$20,046
Callicoon Township	Sullivan	New York	2	\$9,057
Delaware Township	Sullivan	New York	2	\$17,352
Jeffersonville Village	Sullivan	New York	2	\$6,958
Bethel Township	Sullivan	New York	2	\$19,401
Mamakating Township	Sullivan	New York	2	\$9,884
Bristol Township	Bucks	Pennsylvania	2	\$23,703
Doylestown Borough	Bucks	Pennsylvania	2	\$142,801
Langhorne Borough	Bucks	Pennsylvania	2	\$4,706
Bensalem Township	Bucks	Pennsylvania	2	\$40,262
Upper Darby Township	Delaware	Pennsylvania	2	\$20,746
Allentown City	Lehigh	Pennsylvania	2	\$9,866
Upper Macungie Township	Lehigh	Pennsylvania	2	\$5,356
Collegeville Borough	Montgomery	Pennsylvania	2	\$12,660
Upper Moreland Township	Montgomery	Pennsylvania	2	\$8,084
Whitemarsh Township	Montgomery	Pennsylvania	2	\$14,051
Freemansburg Borough	Northampton	Pennsylvania	2	\$13,670
Blooming Grove Township	Pike	Pennsylvania	2	\$32,817
Honesdale Borough	Wayne	Pennsylvania	2	\$9,191
Wilmington	New Castle	Delaware	1	\$539

\$3,768 \$2,447 \$3,353
\$3,353
\$10,518
\$783
\$538
\$1,059
\$1,534
\$5,508
\$14,136
\$7,962
\$3,510
\$10,517
\$59,387
\$13,011
\$5,876
\$1,855
\$9,228
\$14,505
\$3,136
\$95,850
\$6,838
\$3,700
\$27,017
\$2,443
\$16,000
\$2,167
\$37,629
\$2,019
\$65,471
\$1,044
\$3,236
\$13,409
\$19,782
\$8,757
\$2,557
\$1,102
\$2,428
\$2,383
\$3,197
\$3,742
\$9,898
\$3,495
\$1,092
\$1,305
\$16,873
\$8,372
\$7,331
\$12,903
\$9,949

Hamilton Township	Monroe	Pennsylvania	1	\$11,277
Stroudsburg Borough	Monroe	Pennsylvania	1	\$2,575
Delaware Water Gp Borough	Monroe	Pennsylvania	1	\$7,608
Polk Township	Monroe	Pennsylvania	1	\$4,734
Lower Moreland Township	Montgomery	Pennsylvania	1	\$4,016
Hatfield Township	Montgomery	Pennsylvania	1	\$2,242
Lower Providence Township	Montgomery	Pennsylvania	1	\$8,919
Whitpain Township	Montgomery	Pennsylvania	1	\$2,390
Upper Providence Township	Montgomery	Pennsylvania	1	\$863
Abington Township	Montgomery	Pennsylvania	1	\$4,234
Cheltenham Township	Montgomery	Pennsylvania	1	\$6,441
Lower Nazareth Township	Northampton	Pennsylvania	1	\$3,639
Bethlehem Township	Northampton	Pennsylvania	1	\$6,173
Lower Saucon Township	Northampton	Pennsylvania	1	\$9,755
Hellertown Borough	Northampton	Pennsylvania	1	\$37,104
Lackawaxen Township	Pike	Pennsylvania	1	\$18,821
Greene Township	Pike	Pennsylvania	1	\$2,021
Delaware Township	Pike	Pennsylvania	1	\$26,628
Lehman Township	Pike	Pennsylvania	1	\$2,251
Buckingham Township	Wayne	Pennsylvania	1	\$7,489
Berlin Township	Wayne	Pennsylvania	1	\$22,000
Hawley Borough	Wayne	Pennsylvania	1	\$7,719

Total: 1977 \$72,554,749

Source: Federal Emergency Management Agency (FEMA).

Notes: Claims represented include all National Flood Insurance Program (NFIP) closed claims

as of 02/28/07 for dates of loss listed 04/02/05 - 04/05/05.

Prepared by Delaware River Basin Commission, April 2007.

June 2006 Flood Event

Detailed Account of Claims – Ranked by # of Claims per Municipality

National Flood Insurance Program (NFIP) Closed Claims in the Delaware River Basin (ranked by # of claims) June 2006 Event

Municipality	County	State	Claims (#)	Total Payouts (\$)
Trenton City	Mercer	New Jersey	197	\$2,321,539
Yardley Borough	Bucks	Pennsylvania	174	\$5,991,145
Walton Village	Delaware	New York	121	\$6,784,495
Rockland Township	Sullivan	New York	112	\$4,401,109
North Coventry Township	Chester	Pennsylvania	91	\$1,943,472
New Hope Borough	Bucks	Pennsylvania	88	\$3,895,035
Lambertville City	Hunterdon	New Jersey	79	\$1,560,286
Harmony Township	Warren	New Jersey	78	\$3,960,431
Port Carbon Borough	Schuylkill	Pennsylvania	70	\$1,204,474
Upper Makefield Township	Bucks	Pennsylvania	61	\$3,293,900
Easton City	Northampton	Pennsylvania	59	\$3,411,593
Bridgeton Township	Bucks	Pennsylvania	56	\$1,510,179
Pottstown Borough	Montgomery	Pennsylvania	56	\$1,854,095
Upper Providence Township	Montgomery	Pennsylvania	56	\$1,210,197
Lower Mt Bethel Township	Northampton	Pennsylvania	54	\$2,223,014
Schuylkill Haven Borough	Schuylkill	Pennsylvania	52	\$1,032,878
Deposit Village	Delaware	New York	49	\$1,655,568
Lower Makefield Township	Bucks	Pennsylvania	49	\$1,956,892
Downingtown Borough	Chester	Pennsylvania	47	\$534,091
Riegelsville Borough	Bucks	Pennsylvania	43	\$859,822
Belvidere Town	Warren	New Jersey	42	\$877,253
Solebury Township	Bucks	Pennsylvania	42	\$2,673,457
Colchester Township	Delaware	New York	40	\$1,001,895
Forks Township	Northampton	Pennsylvania	39	\$1,460,314
Upper Mt Bethel Township	Northampton	Pennsylvania	37	\$1,769,060
Stockton Boro	Hunterdon	New Jersey	36	\$923,258
Pohatcong Township	Warren	New Jersey	35	\$1,314,567
Tinicum Township	Bucks	Pennsylvania	34	\$1,668,819
Knowlton Township	Warren	New Jersey	33	\$1,432,277
West Norriton Township	Montgomery	Pennsylvania	31	\$736,418
Kingwood Township	Hunterdon	New Jersey	29	\$1,428,140
Frenchtown Boro	Hunterdon	New Jersey	29	\$986,035
Plumstead Township	Bucks	Pennsylvania	29	\$1,336,915
Williams Township	Northampton	Pennsylvania	28	\$1,110,198
Westfall Township	Pike	Pennsylvania	28	\$641,251
Reading City	Berks	Pennsylvania	26	\$4,503,987
East Stroudsburg Borough	Monroe	Pennsylvania	25	\$1,068,927
Hancock Township	Delaware	New York	22	\$681,551
Perry Township	Berks	Pennsylvania	21	\$644,368
Deposit Village	Broome	New York	20	\$1,148,122
Tusten Township	Sullivan	New York	19	\$645,234
Amity Township	Berks	Pennsylvania	18	\$278,963
Durham Township	Bucks	Pennsylvania	17	\$585,159
Delaware Township	Hunterdon	New Jersey	16	\$396,291

Port Jervis City	Orange	New York	16	\$140,812
Deerpark Township	Orange	New York	15	\$271,907
Union Township	Berks	Pennsylvania	15	\$674,589
Matamoras Borough	Pike	Pennsylvania	15	\$400,423
Damascus Township	Wayne	Pennsylvania	15	\$1,033,897
Smithfield Township	Monroe	Pennsylvania	14	\$1,081,452
Bridgeport Borough	Montgomery	Pennsylvania	14	\$284,026
West Easton Borough	Northampton	Pennsylvania	14	\$1,372,264
Tamaqua Borough	Schuylkill	Pennsylvania	14	\$121,368
Saint Clair Borough	Schuylkill	Pennsylvania	14	\$117,752
Phillipsburg Town	Warren	New Jersey	13	\$430,102
Douglass Township	Berks	Pennsylvania	13	\$436,548
Philadelphia City	Philadelphia	Pennsylvania	13	\$1,003,292
Minersville Borough	Schuylkill	Pennsylvania	13	\$118,946
Holland Township	Hunterdon	New Jersey	12	\$441,358
Ewing Township	Mercer	New Jersey	12	\$73,349
Jeffersonville Village	Sullivan	New York	12	\$644,703
Callicoon Township	Sullivan	New York	11	\$136,287
Delaware Township	Sullivan	New York	11	\$311,023
Highland Township	Sullivan	New York	11	\$560,380
Hamburg Borough	Berks	Pennsylvania	11	\$104,928
Bangor Borough	Northampton	Pennsylvania	11	\$356,311
Port Clinton Borough	Schuylkill	Pennsylvania	11	\$276,282
Manchester Township	Wayne	Pennsylvania	11	\$707,908
Hancock Village	Delaware	New York	10	\$312,411
Cochecton Township	Sullivan	New York	10	\$638,065
West Reading Borough	Berks	Pennsylvania	10	\$734,738
Muhlenberg Township	Berks	Pennsylvania	9	\$187,709
Robeson Township	Berks	Pennsylvania	9	\$266,803
Andes Township	Delaware	New York	8	\$75,823
Shoemakersville Borough	Berks	Pennsylvania	8	\$156,023
Lackawaxen Township	Pike	Pennsylvania	8	\$283,775
Blooming Grove Township	Pike	Pennsylvania	8	\$124,100
Honesdale Borough	Wayne	Pennsylvania	8	\$267,922
Hopewell Township	Mercer	New Jersey	7	\$211,244
Middletown Township	Delaware	New York	7	\$25,101
Birdsboro Borough	Berks	Pennsylvania	7	\$127,910
Allentown City	Lehigh	Pennsylvania	7	\$130,581
Portland Borough	Northampton	Pennsylvania	7	\$1,054,580
Cressona Borough	Schuylkill	Pennsylvania	7	\$47,778
New Castle County	New Castle	Delaware	6	\$338,947
Leesport Borough	Berks	Pennsylvania	6	\$149,463
Sellersville Borough	Bucks	Pennsylvania	6	\$131,420
East Vincent Township	Chester	Pennsylvania	6	\$220,420
East Bradford Township	Chester	Pennsylvania	6	\$125,582
Barrett Township	Monroe	Pennsylvania	6	\$80,377
Delaware Water Gp Borough	Monroe	Pennsylvania	6	\$1,172,114
Hatboro Borough	Montgomery	Pennsylvania	6	\$172,567
Norristown Borough	Montgomery	Pennsylvania	6	\$307,408

North Manheim Township	Schuylkill	Pennsylvania	6	\$863,805
Deposit Township	Delaware	New York	5	\$108,658
Lumberland Township	Sullivan	New York	5	\$33,992
Nockamixon Township	Bucks	Pennsylvania	5	\$221,699
Northampton Township	Bucks	Pennsylvania	5	\$112,989
Pocono Township	Monroe	Pennsylvania	5	\$129,871
Conshohocken Borough	Montgomery	Pennsylvania	5	\$491,857
Middleport Borough	Schuylkill	Pennsylvania	5	\$53,662
Montague Township	Sussex	New Jersey	4	\$121,728
Blairstown Township	Warren	New Jersey	4	\$276,150
Sanford Township	Broome	New York	4	\$31,287
Delhi Village	Delaware	New York	4	\$24,293
Ontelaunee Township	Berks	Pennsylvania	4	\$99,683
Perkasie Borough	Bucks	Pennsylvania	4	\$408,141
Stroudsburg Borough	Monroe	Pennsylvania	4	\$20,321
Hatfield Township	Montgomery	Pennsylvania	4	\$117,607
Lower Providence Township	Montgomery	Pennsylvania	4	\$25,182
Upper Moreland Township	Montgomery	Pennsylvania	4	\$130,278
Whitemarsh Township	Montgomery	Pennsylvania	4	\$163,767
West Brunswick Township	Schuylkill	Pennsylvania	4	\$122,717
Branch Township	Schuylkill	Pennsylvania	4	\$484,177
Landingville Borough	Schuylkill	Pennsylvania	4	\$124,784
Hamden Township	Delaware	New York	3	\$29,673
Andes Village	Delaware	New York	3	\$57,782
Margaretville Village	Delaware	New York	3	\$23,680
Uwchlan Township	Chester	Pennsylvania	3	\$36,900
East Caln Township	Chester	Pennsylvania	3	\$377,200
Stroud Township	Monroe	Pennsylvania	3	\$80,229
Royersford Borough	Montgomery	Pennsylvania	3	\$447,391
Horsham Township	Montgomery	Pennsylvania	3	\$18,723
Cass Township	Schuylkill	Pennsylvania	3	\$90,919
New Philadelphia Borough	Schuylkill	Pennsylvania	3	\$18,027
Auburn Borough	Schuylkill	Pennsylvania	3	\$124,603
Waymart Borough	Wayne	Pennsylvania	3	\$22,331
West Amwell Township	Hunterdon	New Jersey	2	\$7,627
White Township	Warren	New Jersey	2	\$33,365
Fremont Township	Sullivan	New York	2	\$127,465
Fallsburg Township	Sullivan	New York	2	\$17,625
Bethel Township	Sullivan	New York	2	\$28,298
Centre Township	Berks	Pennsylvania	2	\$29,343
Bern Township	Berks	Pennsylvania	2	\$74,754
Marion Township	Berks	Pennsylvania	2	\$20,521
Exeter Township	Berks	Pennsylvania	2	\$949
Springfield Township	Bucks	Pennsylvania	2	\$16,257
East Rockhill Township	Bucks	Pennsylvania	2	\$16,832
		•		\$20,864
				\$47,736
				\$89,711
				\$54,230
				\$23,750
				\$161,343
West Rockhill Township Doylestown Borough Warrington Township Upper Southampton Township Langhorne Borough Morrisville Borough	Bucks Bucks Bucks Bucks Bucks Bucks	Pennsylvania Pennsylvania Pennsylvania Pennsylvania Pennsylvania Pennsylvania	2 2 2 2 2 2 2	\$47,7 \$89,7 \$54,2 \$23,7

Weissport Borough	Carbon	Pennsylvania	2	\$4,564
Phoenixville Borough	Chester	Pennsylvania	2	\$50,598
East Coventry Township	Chester	Pennsylvania	2	\$121,079
West Whiteland Township	Chester	Pennsylvania	2	\$7,986
Caln Township	Chester	Pennsylvania	2	\$29,651
Westtown Township	Chester	Pennsylvania	2	\$21,578
Kennett Township	Chester	Pennsylvania	2	\$17,946
Jackson Township	Lebanon	Pennsylvania	2	\$5,783
Hamilton Township	Monroe	Pennsylvania	2	\$26,636
Lower Salford Township	Montgomery	Pennsylvania	2	\$11,047
Abington Township	Montgomery	Pennsylvania	2	\$6,600
Cheltenham Township	Montgomery	Pennsylvania	2	\$39,112
Lower Merion Township	Montgomery	Pennsylvania	2	\$14,661
West Penn Township	Schuylkill	Pennsylvania	2	\$29,124
Blythe Township	Schuylkill	Pennsylvania	2	\$3,887
Buckingham Township	Wayne	Pennsylvania	2	\$97,552
Mount Pleasant Township	Wayne	Pennsylvania	2	\$49,652
Lake Township	Wayne	Pennsylvania	2	\$16,678
Hawley Borough	Wayne	Pennsylvania	2	\$41,900
Cinnaminson Township	Burlington	New Jersey	1	\$935
Camden City	Camden	New Jersey	1	\$2,399
Woodlynne Boro	Camden	New Jersey	1	\$3,284
Alexandria Township	Hunterdon	New Jersey	1	\$16,026
Salem City	Salem	New Jersey	1	\$8,276
Sandyston Township	Sussex	New Jersey	1	\$37,765
Frankford Township	Sussex	New Jersey	1	\$7,089
Hopatcong Boro	Sussex	New Jersey	1	\$26,558
Lopatcong Township	Warren	New Jersey	1	\$56,056
Stamford Village	Delaware	New York	1	\$12,232
Walton Township	Delaware	New York	1	\$17,376
Tompkins Township	Delaware	New York	1	\$24,751
Halcott Township	Greene	New York	1	\$4,070
Jefferson Township	Berks	Pennsylvania	1	\$17,945
Temple Borough	Berks	Pennsylvania	1	\$1,652
New Britain Township	Bucks	Pennsylvania	1	\$25,011
Wrightstown Township	Bucks	Pennsylvania	1	\$95,700
Warminster Township	Bucks	Pennsylvania	1	\$14,617

Middletown Township	Bucks	Pennsylvania	1	\$8,765
Nesquehoning Borough	Carbon	Pennsylvania	1	\$17,636
West Vincent Township	Chester	Pennsylvania	1	\$43,335
South Coventry Township	Chester	Pennsylvania	1	\$8,272
East Brandywine Township	Chester	Pennsylvania	1	\$6,590
West Bradford Township	Chester	Pennsylvania	1	\$17,893
Jefferson Township	Lackawanna	Pennsylvania	1	\$1,657
Covington Township	Lackawanna	Pennsylvania	1	\$22,493
Clifton Township	Lackawanna	Pennsylvania	1	\$1,120
Thornhurst Township	Lackawanna	Pennsylvania	1	\$9,163
North Whitehall Township	Lehigh	Pennsylvania	1	\$1,683
Whitehall Township	Lehigh	Pennsylvania	1	\$6,764
Salisbury Township	Lehigh	Pennsylvania	1	\$1,704
Emmaus Borough	Lehigh	Pennsylvania	1	\$6,273
Hazleton City	Luzerne	Pennsylvania	1	\$60,100
Coolbaugh Township	Monroe	Pennsylvania	1	\$1,419
Middle Smithfield Township	Monroe	Pennsylvania	1	\$8,075
Tunkhannock Township	Monroe	Pennsylvania	1	\$62,631
Chestnuthill Township	Monroe	Pennsylvania	1	\$10,209
Ross Township	Monroe	Pennsylvania	1	\$17,225
Lower Pottsgrove Township	Montgomery	Pennsylvania	1	\$30,240
West Pottsgrove Township	Montgomery	Pennsylvania	1	\$24,710
Limerick Township	Montgomery	Pennsylvania	1	\$45,840
Montgomery Township	Montgomery	Pennsylvania	1	\$8,954
Upper Dublin Township	Montgomery	Pennsylvania	1	\$1,203
Hanover Township	Northampton	Pennsylvania	1	\$2,822
Freemansburg Borough	Northampton	Pennsylvania	1	\$21,554
Hellertown Borough	Northampton	Pennsylvania	1	\$30,963
Dingman Township	Pike	Pennsylvania	1	\$83,691
Milford Borough	Pike	Pennsylvania	1	\$14,287
Delaware Township	Pike	Pennsylvania	1	\$21,756
Pottsville City	Schuylkill	Pennsylvania	1	\$14,296
Wayne Township	Schuylkill	Pennsylvania	1	\$14,086
South Manheim Township	Schuylkill	Pennsylvania	1	\$38,544
Clinton Township	Wayne	Pennsylvania	1	\$5,252
Berlin Township	Wayne	Pennsylvania	1	\$22,000
Prompton Borough	Wayne	Pennsylvania	1	\$4,517
Canaan Township	Wayne	Pennsylvania	1	\$34,023
Cherry Ridge Township	Wayne	Pennsylvania	1	\$22,894

Total: 3045 \$107,346,634

Source: Federal Emergency Management Agency (FEMA).

Notes: Claims represented include all National Flood Insurance Program (NFIP) closed claims

as of 02/28/07 for dates of loss listed 06/26/06 - 06/30/06.

Prepared by Delaware River Basin Commission, April 2007.